Serviço Geológico do Brasil - CPRM

Economic Viability and Global Market Competitiveness of Specific Minerals Lithium Geoeconomic Profile

Gilberto Dias Calaes, D.Sc. – Mineral Economist

Department of Geology and Mineral Resources – Advisor

Roberto Loreti Junior - Geologist

Geology and Mineral Resources Supervisor (SP)

Paulo Cesar Barbosa Junior - Geoscience Technician

Department of Geology and Mineral Resources - Assistant







The Brazilian Geological Survey has done an study called "Evaluation of the lithium potential in Brazil". Its main focus is the midstream area of the Jequitinhonha River, northeastern Minas Gerais, where there are some mining companies that produce or will produce lithium. Other regions with occurrence of lithium have also been studied such as the Borborema Province and Solenopoles Subprovince located in northeast region of Brazil.

- Ore minerals: spodumene, petalite and lepidolite.
- Geological setting: widespread in LCT type pegmatites.
- Conclusions: The result demonstrated the potential in the mid-Jequitinhonha River area for a considerable expansion of its lithium reserves and other associated elements/minerals in lithineferous pegmatites.







SGB/ CPRM Project: Lithium Potential Assessment in Brazil

- Publication (2016)
- Lithium deposit geological modeling improvement
- Identification of new potential areas
- Lithineferous pegmatites exploratory model proposition

1st Step: Jequitinhonha Valley

2nd Step: Borborema

Other Areas:

- São João del Rey Pegmatite Province
- Solonopoles Subprovince CE
- Eastern Region of Minas Gerais
- South/ southeastern Region of Tocantins

Source: Paes, V. J. *Avaliação do Potencial do Lítio no Brasil*: Ações, Principais Resultados, Perspectivas Atuais e Futuras. SGB/ CPRM. III Simpósio Lítio Brasil. PPT presentation. 23p. 2018

INFORME DE RECURSOS MINERAIS

PROGRAMA GEOLOGIA DO BRASIL

Série Minerais Estratégicos, nº 03

Gestão Estratégica da Geologia, da Mineração e da Transformação Mineral



PROJETO AVALIAÇÃO DO POTENCIAL DO LÍTIO NO BRASIL - ÁREA DO MÉDIO RIO JEQUITINHONHA, NORDESTE DE MINAS GERAIS

Belo Horizonte - 2016

() CPRM

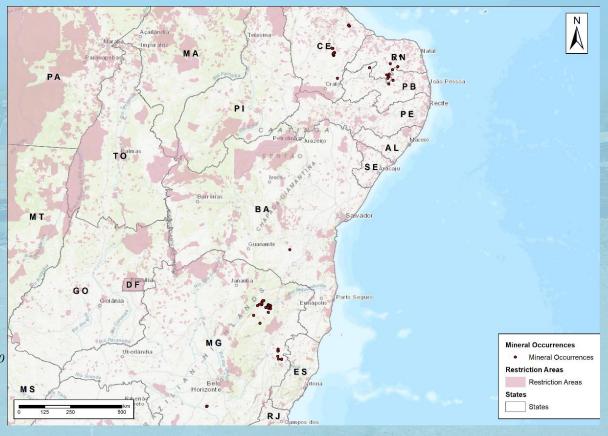






Mineral Occurrences and Restricion Areas

Sources: Mineral Ocurrences: SGB GEOSGB – Jun, 2020 Restriction Areas: MMA, INCRA, ICMBio, FUNAI, CSN and CDN – 2021 Data processed by the Platform P3M







Mineral Rights

Mineral Rights								
	Available		Exploitation		Exploration		Total	
States	Number	Area (ha)	Number	Area (ha)	Number	Area (ha)	Number	Area (ha)
Amapá					3	4,320	3	4,320
Bahia					46	53,300	46	53,300
Ceará	1	1,791			21	30,325	22	32,115
Minas Gerais	10	13,660	27	11.752	176	199,504	213	224,917
Pará					3	9,188	3	9,188
Paraíba	1	1,951			8	9,019	9	10,970
Pernambuco					25	21,560	25	21,560
Rio Grande do Norte	1	254	1	49	7	8,697	9	9,000
Roraima					7	33,697	7	33,697
Total	13	17,655	28	11,801	274	369,610	315	399,066

Source: ANM Open Data – 2019; Processed by Plataforma P3M

Occurrences, Deposits and Mineral Production Units				
States O, D, MPU				
Bahia	1			
Ceará	23			
Minas Gerais	54			
Paraíba	5			
Rio Grande do Norte	9			
Total	92			

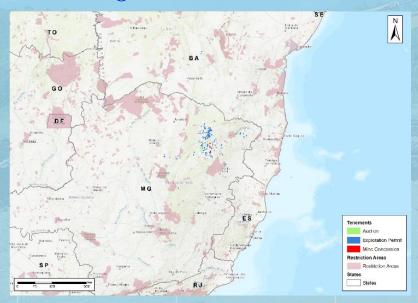
 $Source: SGB\ GEOSGB-Jun/2020$

Processed by Plataforma P3M





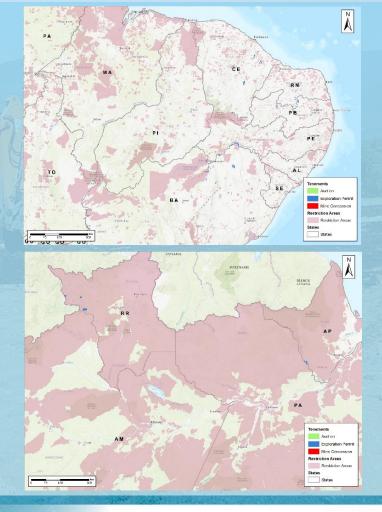
Mineral Rights and Restriction Areas




Sources: ANM Open Data - Oct, 2021.

 $Restriction\ Areas:\ MMA,\ INCRA,\ ICMBio,\ FUNAI,\ CSN\ and\ CDN-2021$

Data processed by the Platform P3M



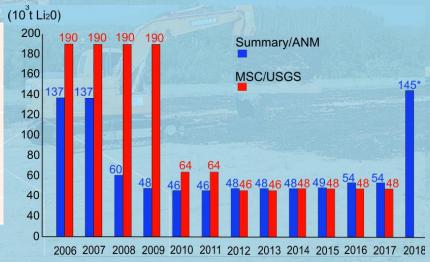




Brazilian Reserves (2020)

		Reserves (in thousand			tons)		
		Measured		Indicated		Inferred	
Municipality	State	Ore	Li ₂ O	Ore	Li ₂ O	Ore	Li ₂ O
Araçuaí	MG	639	9	1,277	23	1,343	17
Divisópolis	MG	-	_	_	_	-	_
Itinga	MG	8,177	129	6,675	98	5,130	77
São Tiago	MG	9,632	88	-	-	4,650	47
Total		18,448	226	7,951	121	11,123	141

Source: ANM Open Data – 2020; Processed by Plataforma P3M



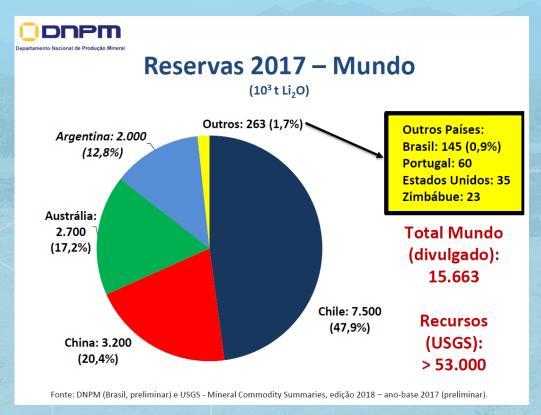
Sources: ANM – Mineral Brazilian Summary

USGS – Mineral CXommodity Summaries





World Reserves



Source: Garcia, I.G. *Recursos e Reservas de Lítio (Nacional e Internacional)*; ANM. III Simpósio Lítio Brasil; PPT presentation. 15p. 2018







Brazilian Production (2019)

Municipality	State	Tons*	R\$ thousand
Araçuaí	MG	11,145	13,390
São Tiago	MG	27,934	55.242
Total	_	39,079	68.632

^{*}Spodumenium concentrated

CFEM (2020)

Municipalities	R\$ thousand
Araçuaí	158
Itinga	158
Nazareno	1,172
Total	1,488

Source: ANM Open Data - 2019; Data processed by the Platform P3M









Source: Data processed by the Platform P3M









Brazilian Production and Apparent Consumption

Discri	minação	Unidade	2014 ^(r)	2015(r)	2016 ^(p)
Droducão	Concentrado ⁽¹⁾ / Contido ⁽²⁾	(t)	8.519 / 452	5.781 / 308	8.804 / 440
Produção	Compostos Químicos ⁽³⁾	(t)	619 (569)	529 (489)	725 (674)
	Concentrado	(t)	-	-	-
Importação	Concentrado	(US\$-FOB)	-	-	-
iiiportação	Compostos Químicos	(kg)	695	1.210	1.616
	Compostos Quimicos	(US\$-FOB)	28.570	103.391	461.334
	Concentrado	(t)	-	-	21
Exportação	Concentratio	(US\$-FOB)	-	-	$Nd^{(8)}$
Ελρυτιαζαυ	Compostos Químicos	(kg)	5	251	-
	Compostos Quimicos	(US\$-FOB)	1.620	1.576	-
Consumo Aparente ⁽⁴⁾⁽⁷⁾	Concentrado	(t)	8.519	5.781	8.784
Consumo Aparente	Concentrado	(t)	619,7	529,9	726,6
	Espodumênio – importação	(US\$/Kg)	-	-	-
Preços Médios ⁽⁶⁾⁽⁷⁾	Espodumênio – exportação	(US\$/Kg)	-	-	-
	Compostos – importação	(US\$/Kg)	41	85	285
	Compostos – exportação	(US\$/Kg)	324	6	-

Fonte: ANM/SRD, MDIC/SECEX, CBL. (1) inclui espodumênio, petalita e lepidolita, transferidos para industrialização de sais de lítio (carbonato e hidróxido) ou vendidos moídos; (2) contido em óxido de lítio; (3) produção total de sais de lítio, e em LCE (entre parênteses); (4) produção + importação – exportação; (5) consumo de sais de lítio no mercado interno; (6) preço médio exp. ou imp.; (7) a partir do Sumário 2016, dados para os três anos mostrados têm como base o Sistema Comex Stat do SECEX/MDIC, sem o arredondamento que antes era realizado no sistema COMEX/ANM; (8) Exportação de petalita com valor não disponível no sistema Comex Stat por razoes estatísticas; (-) dado nulo; (r) revisado; (p) preliminar.

Source: ANM - Sumário Mineral 2017







Brazilian Mining Companies

CBL - Cia. Brasileira de Lítio

- The CBL is a 100% brazilian company, pioneer in the underground mining of lithiniferous pegmatite and in the processing of spodumenium.
- CBL produces lithium carbonate and hydroxide.
- Its products meet several applications, such as greases, lithium-Ion batteries, fluxing powders, heat treatment salts, pharmaceuticals, ceramics, and glass, among others.
- For a long time, CBL has been the only Li producer in Brazil.
- Currently it produces around 12,000 tons/ year of lithium concentrate.







Brazilian Mining Companies

CBL - Cia. Brasileira de Lítio

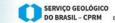
The lithium concentrate produced by CBL is transferred to its installation located in Divisa Alegre – MG, where it is transformed in lithium carbonate and lithium hydroxide.

The lithium concentrate with 5,4% Li₂O is obtained through a heat treatment (decrepitation).

In Brazil, the lithiuim carbonate is used in the glass industry, the ceramic industry and in the prymary aluminum industry.

The lithium hidroxide is obtained from lithium carbonate or directly from mineral concentrates.

The lithium hidroxide is used in the special lubrificating greases. In the anhydrous form it is an ideal absorbent for carbon dioxide.







Brazilian Mining Companies

SIGMA Lithium

- The Company, through its indirectly wholly-owned subsidiary Sigma Mineração S.A. ("SMSA"), is developing the largest hard rock lithium deposits, located in its wholly-owned Grota do Cirilo Project in Brazil with the goal of participating in the rapidly expanding global supply chain of electric vehicles ("EVs").
- Based on the Feasibility Study Report, the Company plans to produce 220,000 tons annually of battery grade lithium concentrate lithium (33,000 tons of lithium carbonate equivalent (LCE) in Production Phase 1 and expects to be amongst the world's lowest-cost producers. In Production Phase 2, production would be increased to 440,000 tons (65,000 tons of LCE) annually.



Source: SIGMA. *Sigma Lithium Resorces Inc.*III Simpósio Lítio Brasil. PPT Presentaion.
22p. 2018








Brazilian Mining Companies

SIGMA Lithium

- The company holds mineral rights in an area of 18 thousand ha, located in the municipalities of Araçuaí and Itinga, in the Jequitinhonha Valley, northeastern region of Minas Gerais.
- In the company's mineral properties there are 9 disabled small mines and 11 exploration targets.
- The proven and probable reserves amount to 13,8 million tons with grade of 1,46% Li₂O.
- Xuxa deposit feasibility study (one of the 9 deposits in the company properties) demonstrated a NPV of US\$ 249 million and OPEX (cash costs) of US\$ 238/ tonne of concentrate with 6% Li₂O grade.
- The FS considers an open pit mining and a plant with processing capacity for 1,5 million tons/year, with production and sales of 220.000 tons/year of concentrated (1st stage) and 440.000 tons/year in the 2nd stage.
- The producing system will be supplied by renewable energy (hydroeletric), will adopt a dry processing route (without dam) and will recycle 90% of the water. The project will generate 500 jobs.







Brazilian
Mining Companies
SIGMA Lithium





Source: SIGMA. Sigma Lithium Resorces Inc. III Simpósio Lítio Brasil. PPT presentation. 22p. 2018







Brazilian Mining Companies

AMG

- With approximately 3,000 employees, AMG operates globally with production facilities in Germany, the United Kingdom, France, the United States, China, Mexico, Brazil, India, Sri Lanka, and Mozambique, and has sales and customer service offices in Russia and Japan.
- Through a contract that anticipated the sale of 200,000 tons of lithium concentrate for the following five years, AMG financed the expansion of the Volta Grande mine, between the municipalities of Nazareno and São Tiago, in the Central region of Minas Gerais. The deal was closed by the brazilian subsidiary of the Amsterdam-based group, AMG Brasil, based on a **production of 40,000 tons/year**.

Source: www.DeepL.com/Translator (free version)





Brazilian Mining Companies

AMG



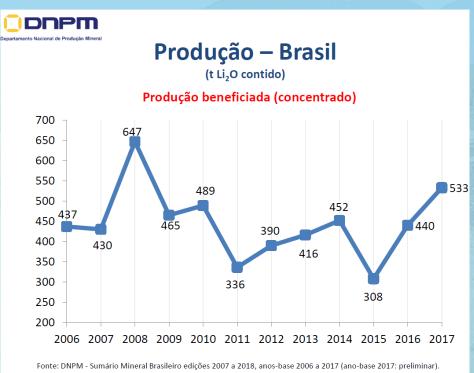
Source: AMG presentation. III Simpósio Lítio Brasil. PPT presentation. 22p. 2018








Brazilian **Production**



Source: Garcia, I.G. Recursos e Reservas de Lítio (Nacional e Internacional); ANM III Simpósio Lítio Brasil; PPT presentation. 15p. 2018







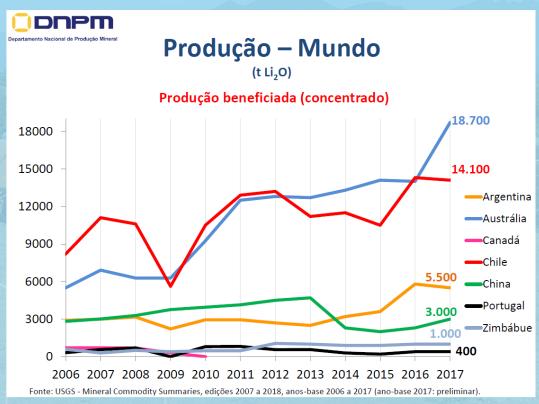
Brazilian manufacturing initiatives

- The first lithium-sulfur battery cell factory in the world is being installed in Juiz de Fora (Zona da Mata) by Oxis Brasil. The initiative is led by the Minas Gerais Development Company (CODEMGE) and British company Oxis Energy. With investments of approximately R\$ 245 million, operations should start in 2023.
- A group of eight Silicon Valley companies will install at the industrial airport of Confins, in the Metropolitan Region of Belo Horizonte (RMBH), the Colossus Cluster Minas Gerais, focused on the production of lithium batteries, components and electric vehicles, through investments of US\$ 3.5 billion in the next few years. Operations are expected to start in 2022.





World Production



Source: Garcia, I.G. *Recursos e Reservas de Lítio (Nacional e Internacional)*; ANM. III Simpósio Lítio Brasil; PPT presentation, 15p. 2018







Current and Future Brazilian Demand

Lithium Carbonate

Aluminum: 65%

Pharmaceutical: 6%

Glasses: 6%

Paints and Varnishes: 3%

Others: 20%

Lithium Hydroxide

Oils and greases: 94%

Dyes and pigments: 3%

Catalysts: 1%

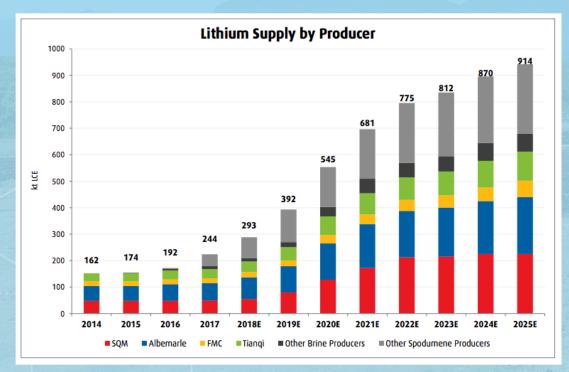
Others: 2%

Applications	Companies and Entities
Batteries	Eletrocell; IPEN; Itaipu; Moura
Traction system	WEG, Eletra
Vehicles	CPFL, EDRA, ELETRA, FIAT, ITAIPU, IVECO, VOLVO COPPE/ UFRJ, EMTU-SP





Market



Source: CODEMGE. Investimentos para integração da cadeia de lítio no Brasil: da mina à mobilidade elétrica, Simpósio Lítio Brasil; PPT presentation. 19p. 2018





Market

More spodumene hits the market in 2018 as new Australian/Brazilian supply starts; if all goes to plan...



Source: Lazen, J. et al. Lithium, Batteries and xEVs – Roskill's view of international markets and prices. Simpósio Lítio Brasil; PPT presention. 19p. 2018

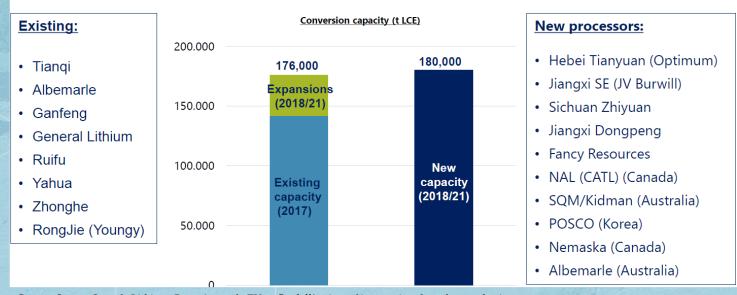




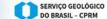


Market

Existing and potential new spodumene converters with Australian feedstock are doubling their nameplate capacity



Source: Lazen, J. et al. Lithium, Batteries and xEVs - Roskill's view of international markets and prices. Simpósio Lítio Brasil; PPT presentation. 19p. 2018







Government Policies – Some examples

- Tax exemption on the disposal of shares of small and medium-sized companies (Law 13,043/2014)
- Decree 2.413/97: Regulates the industrialization, import and export activities of lithium minerals and ores, organic and inorganic chemical products, including their compositions, manufactured from lithium, metallic lithium and lithium alloys, and their derivatives of interest to nuclear energy
- Brazil/Germany agreement (2016): cooperation in the development of programs to stimulate the production of electric vehicles.
- CAMEX Resolution 97/2015: Reduced the import tax rate for vehicles equipped with electric motors from 35% to 0%.
- State incentives for the acquisition of electric vehicles: IPVA exemption or reduction; rotation of license plates.
- **Pro-Strategic Minerals:** Decree 10,657, of March 24th, 2021 Institutes the Policy to Support the Environmental Licensing of Investment Projects for the Production of Strategic Minerals - Pro-Strategic Minerals, provides for its qualification under the Investment Partnership Program and creates the Interministerial Committee for the Analysis of Strategic Minerals Projects.





Government Policies / A framework previously discussed

Segmento I

Mineração lavra, beneficiamento e transformação mineral

CBL e Sigma

Segmento II Transformação Industrial

- •Componentes (Li₂Co₃)
- ·Células de baterias
- Módulos e Montagem
- Interface da Bateria

Segmento III

Fabricantes de Produtos Finais

- 1) MOURA, ELETROCEL, ITAIPU
- 2) WEG, ELETRA, ELETRONULEAR
- 3) VOLVO, IVECO, FIAT, TOYOTA, CPFI

Criação de Novos Negócios

Instrumentos de Política Industrial e Tecnológica (Tributários, financeiros, regulatórios, defesa comercial, apoio técnico, poder de compra)

Segmento IV

Governo

• ABDI – BNDES – MDIC, MCTI – FINEP, MME, EMTU/SP, CNEN

Segmento V

Q&

• CETEM, IPT, ITAIPU, COPPE/ UFRJ, CPqD

Source: CEDRAZ, M.A. *Desenvolvimento da Cadeia Produtiva do Lítio no Brasil: Possíveis Ações*. II Simpósio do Lítio, PPT presentation. 40p., 2016







Gilberto Dias Calaes, D.Sc.

Assessor da DGM

Serviço Geológico do Brasil – CPRM DGM – Diretoria de Geologia e Recursos Minerais e-mail: gilberto.calaes@cprm.gov.br Telefone: (21) 2549.2465; (21) 99855.4263 www.cprm.gov.br



