Serviço Geológico do Brasil - CPRM

Economic Viability and Global Market Competitiveness of Specific Minerals *Cobalt Geoeconomic Profile*

José Luciano Stropper, M.Sc - Geologist Department of Geology and Mineral Resources – Reasourcer

Gilberto Dias Calaes, D.Sc. – Mineral Economist Department of Geology and Mineral Resources – Advisor

Paulo Cesar Barbosa Junior - Geoscience Technician Department of Geology and Mineral Resources – Assistant



SECRETARIA DE GEOLOGIA, MINERAÇÃO E TRANSFORMAÇÃO MINERAL MIN



Cobalt Geoeconomic Profile Outline

- Description
- Origin
- Mineral Occurrences
- Mineral Rights
- Mineral Deposits
- Resources and Reserves
- Brazilian Production and Foreign Trade
- Uses and Applications
- World Market
- Brazilian Perspective
- Brazilian Government Policies



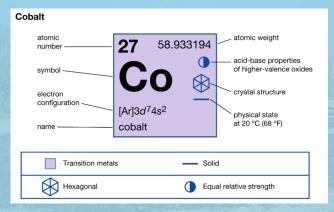


Cobalt Description

It was not until the 1730s that Swedish chemist George Brandt purified and identified cobalt, then another 50 years until Torbern Bergman verified Brandt's new element.

Several centuries ago, miners in Germany struggled melting down certain ores for useful metals such as silver and copper. They were exposed to poisonous fumes released from the rock which they blamed on the kobolds - underground sprites of local folklore. Though the vapors actually arose from the arsenic also contained in the ores, when chemists later extracted cobalt from these minerals, the name stuck.

Source: Cobalt Institute; Encyclopedia Britannica





CEOLOGIA MINERACÃO





Cobalt Origin

Cobalt can be found in many minerals. The most famous of them is cobaltite.

Minerais o	le níquel	Minerais de cobalto			
Mineral	Fórmula química	Mineral	Fórmula química		
Níquel-Ferro nativo	Ni₃Fe	Ahlfeldita	(Ni,Co)[SeO ₃]·2H ₂ O		
Pentlandita	(Fe,Ni) ₉ S ₈	Alloclasita	(Co,Fe)AsS		
Bravoita	(Fe,Ni)S ₂	Aplowita	CoSO4·4H ₂ O		
Violarita	Ni ₂ FeS ₄	Carrollita	CuCo ₂ S ₄		
Polydymita	Ni ₃ S ₄	Cattierita	CoS ₂		
Millerita	NiS	Cobaltita	CoAsS		
Heazlewoodita	Ni ₃ S ₂	Cobaltoblodita	Na ₂ Co(SO ₄)2·4H ₂ O		
Siegenita	(Ni,Co) ₃ S ₄	Erythrita	Co ₃ (AsO ₄) ₂ ·8H ₂ O)		
Linnaeita	(Co,Fe,Ni) ₃ S ₄	Glaucodot	(Co,Fe)AsS		
Gersdorffita	NiAsS	Linnaeite	(Co ⁺² ,Co ⁺³) ₂ S ₄		
Niccolita	NiAs	Moorhouseita	CoSO ₄ ·6H ₂ O		
Rammelsbergita	NiAs ₂	Penroseita	(Ni,Co,Cu)Se ₂		
Chloantita	(Ni,Co)As _{3-x}	Roselita	Ca ₂ (Co,Mg)[AsO ₄]2·H ₂ O		
Smaltita	(Co,Ni)As _{3-x}	Safflorita	(Co,Fe)As ₂		
Skutterudita	(Co,Ni)As ₃	Skutterudita	CoAs ₃		
Maucherita	Ni11As8	Smaltita	(Co,Fe,Ni)As ₂		
Breithaupita	NiSb	Spherocobaltita	CoCO3		
Ullmannita	NiSbs	Trogtalita	CoSe ₂		
Parkerita	Ni ₃ Bi ₂ S ₂	Tyrrellita	Cu(Co,Ni) ₂ Se ₄		
Annabergita	Ni ₃ (AsO ₄) ₂ .8H ₂ O				
Morenosita	NiSO ₄ ·7H ₂ O				
Zaratita	NiCo ₃ ·2Ni(OH) ₂ ·4H ₂ O				

Source: Cornwall, 1966



SECRETARIA DE GEOLOGIA, MINERAÇÃO E TRANSFORMAÇÃO MINERAL



Cobalt

Origin

Sediment Hosted: are primarily worked for copper with cobalt as a by-product. They account for over 50% of world cobalt mined production. These mineralized sediments are always found above oxidized terrestrial clastic sediments. Two of the largest and most well known deposits of this type are the European Kupferschiefer and the Central African Copperbelt.

Hydrothermal and Volcanogenic: This deposit type groups comprises a wide range of deposit styles and mineral assemblages. The key process is precipitation from hydrothermal fluids passing through the host rock often sourced from, or powered by, volcanic activity.

Magmatic Sulphide: If a mafic to ultramafic melt becomes saturated in sulphur (generally because of contamination from crustal-derived sulphur), an immiscible liquid sulphide phase will form, into which nickel, cobalt and platinum-group elements (PGE) preferentially partition. These elements are thus scavenged from the residual magma and are deposited in discrete sulphide-rich layers.

Source: Cobalt Institute

SECRETARIA DE EOLOGIA, MINERAÇÃO





Cobalt

Origin

Laterite: In tropical and subtropical climates intense weathering of ultramafic rocks may cause significant cobalt and nickel enrichment in surficial residual deposits known as laterites. They are principally worked for nickel with cobalt as a by-product. The cobalt is contained within limonite and goethite as well as erythrite and asbolite. At deeper levels, weathering of ultramafic rocks is less intense and the nickeliferous mineral garnierite is formed.

Manganese Nodules and Cobalt-rich Crusts: On sediment-starved deep cean floors, generally 4 to 5.5 kilometers deep, concretions rich in manganese, cobalt and nickel can form around small fragments of debris and organic material. The nodules concentrate minerals from siliceous oozes and from the water column. Their occurrence in proximity to mid-ocean ridges suggests a volcanogenic source for mineral enrichment. They may occur as densely packed sheets covering areas of hundreds of square kilometers with cobalt grades in the range of 1 to 2.5 per cent.

Source: Cobalt Institute

MINISTÉRIO

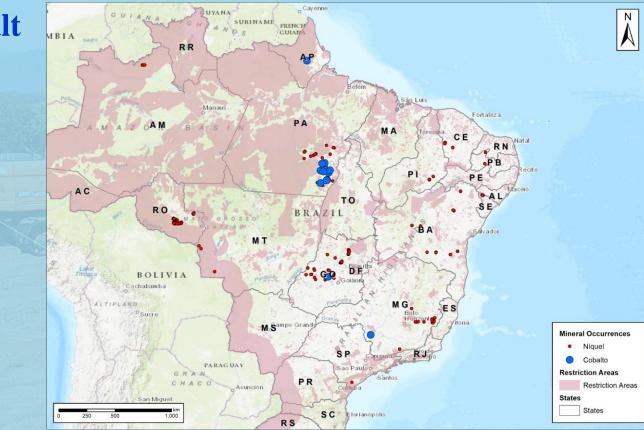




Nickel and Cobalt

Mineral Occurrences

Mineral Production UnitsStatesNiCoAmapá-1Amazonas3-Bahia12-Ceará6-Goiás451Mato Grosso4-Minas Gerais191Paraíba2-Piauí7-Rondônia76-	Occurrences, Deposits and							
Amapá-1Amazonas3-Bahia12-Ceará6-Goiás451Mato Grosso4-Minas Gerais191Pará2410Paraíba2-Piauí7-	Mineral Production Units							
Amapa1Amazonas3Bahia12Ceará6Goiás45Mato Grosso4Minas Gerais19Pará24Daraíba2Piauí7	States Ni Co							
AnnazonasCBahia12Ceará6Goiás45Mato Grosso4Minas Gerais19Pará24Paraíba2Piauí7	Amapá	-	1					
Dania12Ceará6Goiás45Mato Grosso4Minas Gerais19Pará24Daníba2Piauí7	Amazonas	3						
Goiás451Mato Grosso4-Minas Gerais191Pará2410Paraíba2-Piauí7-	Bahia	12						
Mato Grosso4-Minas Gerais191Pará2410Paraíba2-Piauí7-	Ceará	6	-					
Minas Gerais19Pará24Paraíba2Piauí7	Goiás	45	1					
Pará 24 10 Paraíba 2 - Piauí 7 -	Mato Grosso	4						
Paraíba 2 - Piauí 7 -	Minas Gerais	19	1					
Piauí 7 -	Pará	24	10					
	Paraíba	2						
Rondônia 76 -	Piauí	7	-					
Kondoma	Rondônia	76	-					
São Paulo 1 -	São Paulo	1	-					
Sergipe 5 -	Sergipe	5						
Total Geral 204 13	Total Geral	204	13					



Source: Mineral Ocurrences: SGB GEOSGB – Jun, 2020; Processed by Platform P3M





SECRETARIA DE GEOLOGIA, MINERAÇÃO

E TRANSFORMAÇÃO MINERAL

Nickel and Cobalt - Mineral Rights

Mineral Rights									
States	Available Ex		Explo	oitation	Explo	ploration		Total	
States	Units	Area (ha)	Units	Area (ha)	Units	Area (ha)	Units	Area (ha)	
AL	-	-	-	-	2	90	2	90	
AP	-	-	-	-	4	23,533	4	23,533	
BA	37	53,347	7	5,220	264	386,165	308	444,732	
CE	1	1,917	-	-	18	30,744	19	32,661	
GO	31	45,466	56	43,094	198	263,774	285	352,334	
MT	14	78,829	3	11,910	82	560,731	99	651,470	
MS	2	2,936	-	-	-	-	2	2,936	
MG	43	67,847	5	1,343	90	94,600	138	163,790	
PA	23	126,609	22	76,143	83	366,120	128	568,871	
PB	11	18,800	-	-	13	14,976	24	33,776	
PE	1	1,533	-	-	128	230,970	129	232,503	
PI	9	17,937	1	977	45	87,700	55	106,614	
RN	1	1,831	-	-	38	52,532	39	54,363	
RO	1	8,991	-	-	9	61,395	10	70,386	
RR	-	-	-	-	7	69,931	7	69,931	
SC	3	5,655	-	-	4	6,372	7	12,027	
SP	-	-	-	-	7	5,791	7	5,791	
SE	1	1,983	-	-	16	30,748	17	32,731	
ТО	5	15,261	-	-	22	52,260	27	67,522	
Total	180	448,943	94	138,687	1,012	2,338,432	1,286	2,926,062	

Source: ANM Open Data – 2019 Processed by Platform P3M



Nickel and Cobalt Mineral Deposits

Nickel Brazil 2021 (Cu-Co-PGE)

- Lateritic nickel is the dominant resource (> 95%);
- Currently, nickel is mainly extracted from laterite deposits (>85%);
- Few small/medium size Ni-Cu-PGE sulfide deposits. Except for Santa Rita-BA;
- One large unconventional hydrothermal deposit in Carajás (Jaguar deposit);
- Most nickel laterite deposits have considerable cobalt contents.

Sources: Adapted from Ferreira Filho, 2021



Nickel - *Resources and Reserves (2020)*

Brazilian Reserves (in thousand tons)									
Manufata alter	64-4-	Meas	ured	Indicated		Inferred			
Municipality	State	Ore	Ni	Ore	Ni	Ore	Ni		
Itagibá	BA	26,695	204	45,983	143	45,000	140		
Americano do Brasil	GO	1,274	8	455	2	759	2		
Barro Alto	GO	16,357	246	29,028	376	46,412	601		
Goianésia	GO	127	1	213	1	190	1		
Iporá	GO	25,368	346	4,090	68	1,107	15		
Jussara	GO	51,322	781	29,028	405	55,856	582		
Montes Claros de Goiás	GO	65,238	810	7,325	97	2,179	23		
Niquelândia	GO	11,608	96	30,979	88	208	0		
Comodoro	MT	39,117	669	0	0	0	0		
Vila Bela da Santíssima Trindade	MT	9,053	158	5,253	92	0	0		
Conceição das Pedras	MG	521	4	0	0	0	0		
Fortaleza de Minas	MG	330	1	830	2	700	1		
Ipanema	MG	22,301	484	4,616	98	1,053	24		
Liberdade	MG	1,886	29	3,554	40	2,423	27		
Pratápolis	MG	299	4	84	1	46	1		
Água Azul do Norte	PA	5,306	30	12,234	61	37,098	152		
Canaã dos Carajás	PA	205,046	1,671	46,813	244	69,944	467		
Conceição do Araguaia	PA	0	0	21,170	356	0	0		
Marabá	PA	5,198	47	15,124	127	32,204	245		
Parauapebas	PA	10,191	187	8,636	150	0	0		
Rio Maria	PA	12,469	158	17,359	177	6,962	66		
São Félix do Xingu	PA	59,812	871	151,515	1,349	135,564	1,151		
Sapucaia	PA	3,335	40	4,481	49	8,511	93		
Tucumã	PA	4,438	59	9,450	124	16,751	214		
Xinguara	PA	37,317	473	3,697	45	15,091	148		
Capitão Gervásio Oliveira	PI	241	1	1,085	3	65	0		
Total		614,850	7,379	452,999	4,097	478,123	3,954		

Current brazilian Ni reserves:

- in the order of 16 M tons of Ni content, in 1.5 B tons of ore.

Source: ANM Open Data – 2020 Processed by Platform P3M



Cobalt

Resources and Reserves (2020)

Brazilian Reserves (in thousand tons)								
State Measured Indicated Inferred							red	
Municipality		Ore	Со	Ore	Со	Ore	Со	
Americano do Brasil	GO	1,274	0.54	455	0.14	759	0.17	
São Félix do Xingu	PA	111	0.14	203	0.26	0	0.00	
Total	1,385	0.69	658	0.40	759	0.17		

Source: ANM Open Data - 2020; Processed by Platform P3M

Current brazilian Co reserves:

- in the order of 1.3 thousand tons of Co content, in 2.7 M tons of ore.



SECRETARIA DE GEOLOGIA, MINERAÇÃO E TRANSFORMAÇÃO MINERAL



Nickel and Cobalt

Resources and Reserves

The reserve and resource status, the average Ni (if known) and Co contents of the most important Ni-Co deposits:

Mines:

- Onça Puma (Vale SA, PA): 107 Mt reserves and resources; 1.53% Ni, 0.1%Co;
- Niquelândia (Nexa Resources, GO): 30 Mt reserves and resources; 1.3% Ni, 0.1% Co*;
- Barro Alto (Anglo American, GO): 105 Mt reserves and resources; 1.32% Ni, 0.05 0.08% Co.

Development stage:

- Piauí (Brazilian Nickel, PI): 72 Mt reserves and resources; 1 % Ni, 0.05 % Co;
- Projeto Araguaia (Serra do Tapa, Vale dos Sonhos e Pau Preto Horizonte Mineral): 132 Mt reserves and resources; 1.27 % Ni, 0,06 % Co.

Exploration projects:

- Jacaré (Anglo American, PA): 500 Mt reserves and resources; 1.3 % Ni, 0.15% Co;
- Vermelho (Horizonte Minerals, PA): 171 Mt reserves and resources; 1 % Ni, 0.06% Co;
- Morro do Engenho/Santa Fé (CPRM, GO): 10 reserves and resources; 1.17% Ni, (Co >0,08**);
- Projeto Noroeste (Morro Sem Boné e Morro do Leme GK Resources Lt.): 57.7 kt reserves and resources; 1,75% Ni, (Co > 0,03.).
 Sources: BioProLat Project and Platform P3M

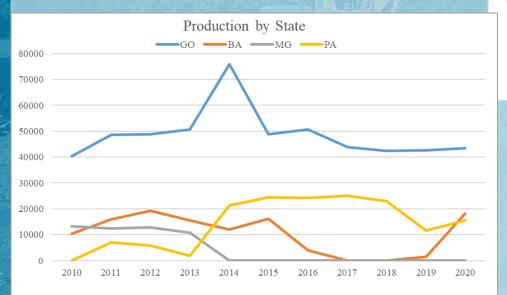


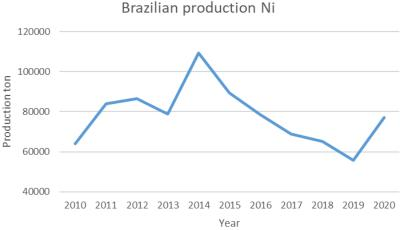


Nickel

Brazilian Production and Foreign Trade

Production by State Ni contained (2000 – 2020)






- Last cobalt production (2016): 407.98 ton;
- Cobalt production average between (2010-2016): 2040.48 ton

Source: ANM, June, 2021; Processed by Platform P3M

GEOLOGIA, MINERAÇÃO





Nickel Brazilian Production and Foreign Trade

Nickel Production (2019)


Production (in thousand)							
Municipality	State	Tons	R \$				
Niquelândia	GO	45	592,540				
Barro Alto	GO	139	1,770,466				
Parauapebas	PA	44	520,665				
Total		228	2,883,671				

CFEM (2020)

States	R\$ thousand
Bahia	9,701
Goiás	15,648
Minas Gerais	2
Pará	3,744
Total	29,095

Counties	R\$ thousand
Barro Alto	15,600
Itagibá	9,701
Liberdade	2
Niquelândia	48
Parauapebas	2,216
São Félix do Xingu	1,528
Total	29,095

Source: ANM Open Data – 2020; Processed by Platform P3M



Nickel and Cobalt

Brazilian Production and Foreign Trade (2020)

Brazilian Import (in thousand US\$)

State	Cobalt	Nickel	Total
AL	3	253	256
AM	-	935	935
BA	2	3,939	3,942
CE	-	809	809
DF	-	49	49
ES	793	821	1,614
GO	0	110	110
MA	-	107	107
MG	19	18,282	18,301
MS	-	22	22
MT	155	57	212
PA	-	1	1
PB	-	11	11
PE	7	1,023	1,031
PR	527	1,377	1,903
RJ	1,334	73,032	74,366
RS	2,379	6,518	8,897
SC	19,881	37,491	57,372
SE	-	1	1
SP	4,303	105,343	109,646
Total	29,403	250,182	279,585

Brazilian Export (in thousand US\$)

State	Cobalt	Nickel	Total	
AM	-	2	2	
BA	-	77,775	77,775	
CE	-	-	-	
ES	-	-	-	
GO	-	506,345	506,345	
MA	-	-	-	
MG	-	2,000	2,000	
PA	-	166,516	166,516	
PR	20	150	171	
RJ	419	26,494	26,913	
RN	-	2	2	
RR	-	-	-	
RS	-	1,032	1,032	
SC	638	200	838	
SP	600	34,104	34,704	
Total	1,677	814,620	816,297	

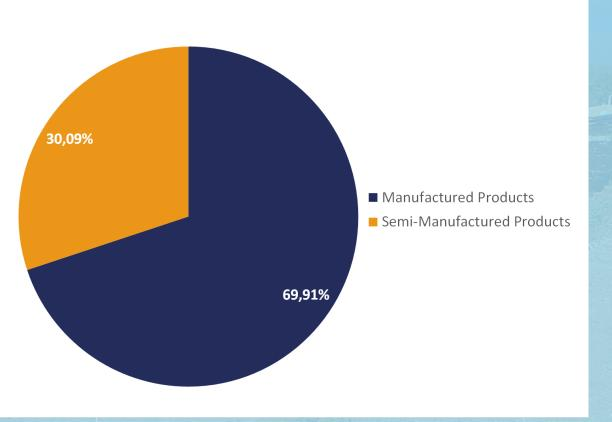
Source: ANM and Comex Stat (MDIC) – 2020; Processed by Platform P3M



Nickel - Import

Nickel Brazilian Production and Foreign Trade (2020)

Source: ANM and Comex Stat (MDIC) – 2020 Processed by Platform P3M

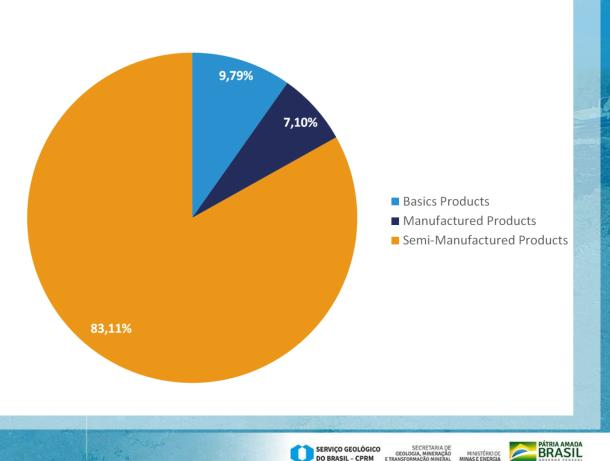




Nickel - Export

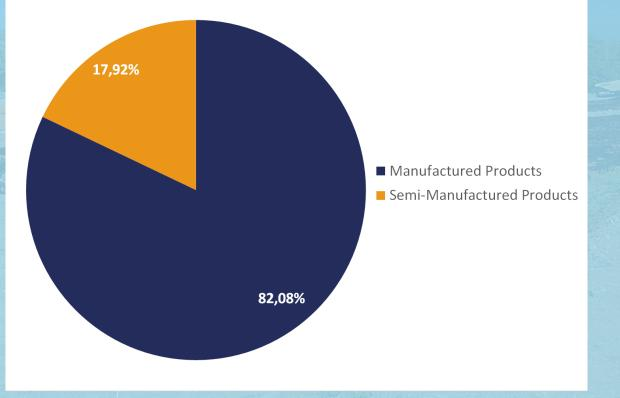
Nickel Brazilian Production and Foreign Trade (2020)

Source: ANM and Comex Stat (MDIC) – 2020 Processed by Platform P3M



Cobalt - Import

Cobalt Brazilian Production and Foreign Trade (2020)



Source: ANM and Comex Stat (MDIC) – 2020 Processed by Platform P3M

> SERVIÇO GEOLÓGICO DO BRASIL – CPRM

SECRETARIA DE GEOLOGIA, MINERAÇÃO E TRANSFORMAÇÃO MINERAL




Cobalt - Export

Cobalt Brazilian Production and Foreign Trade (2020)

1,43% Basics Products Manufactured Products 98,57%

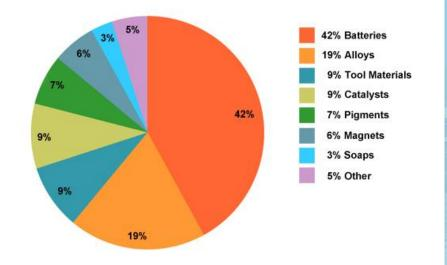
Source: ANM and Comex Stat (MDIC) – 2020 Processed by Platform P3M



Cobalt

Uses and Applications

- Cobalt (Co) is a metal used in numerous diverse commercial, industrial, and military applications, many of which are strategic and critical.
- On a global basis, the leading use of cobalt is in rechargeable battery electrodes. Superalloys, which are used to make parts for gas turbine engines, are another major use for cobalt.




Cobalt is also used to make airbags in automobiles; catalysts for the petroleum and chemical industries; cemented carbides (also called hardmetals) and diamond tools; corrosion- and wear-resistant alloys; drying agents for paints, varnishes, and inks; dyes and pigments; ground coats for porcelain enamels; high-speed steels; magnetic recording media; magnets; and steel-belted radial tires.

FOLOGIA MINERACÃO

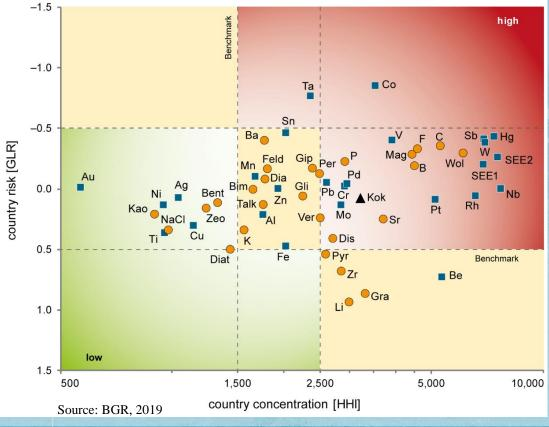



Risk Assessment 2018:

- 34 metals
- 27 industrial minerals
 + coking coal
- 213 commercial products



Market concentration of raw materials





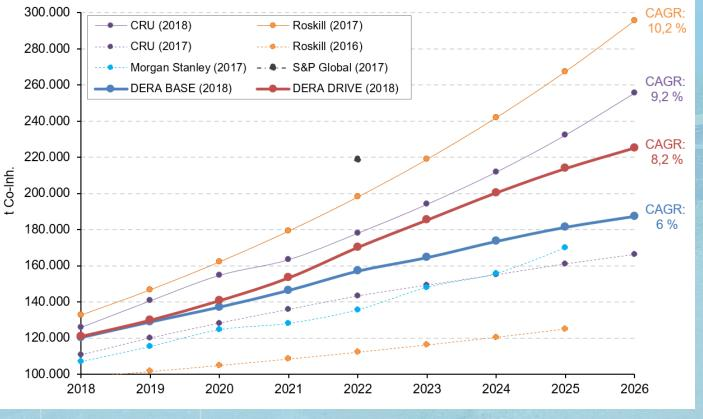


How much Cobalt do we need?

World Market **Future Demand** Co Demand 2026: **DERA DRIVE** → 225.360 t Co **DERA BASE**

→ 187.500 t Co

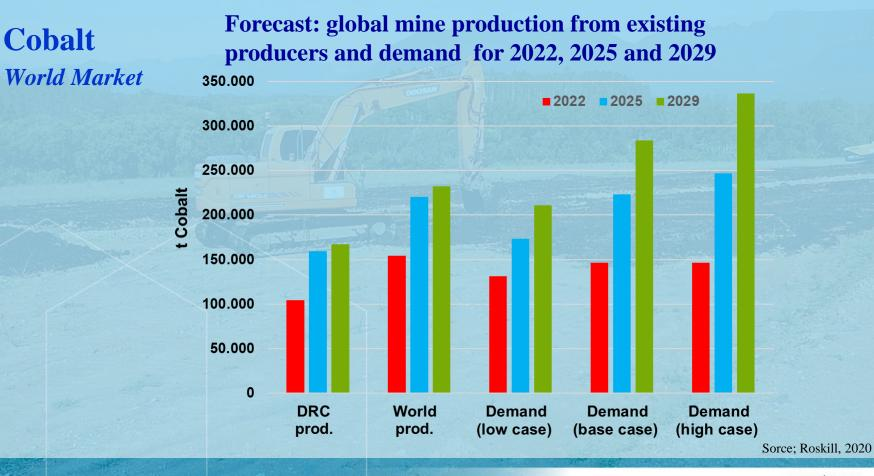
Cobalt



Source: DERA, 2020







SERVIÇO GEOLÓGICO SECRETARIA DE GEOLOGIA, MINERAÇÃO DO BRASIL – CPRM E TRANSFORMAÇÃO MINERAL



Global future demand of Co (tons) CAGR for individual sectors

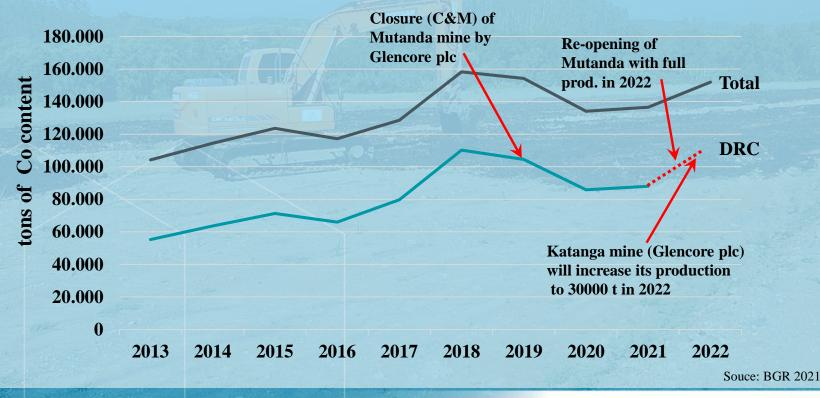
	<u>2019</u>	<u>2024</u>	<u>2029</u>	CAGR	
Batteries	<u>86.740</u>	154.410	204.760	9,0%	
Nickel-base alloys	20.930	25.250	27.670	2,8%	
Tool materials	12.480	11.940	13.150	0,5%	
Pigments	6.470	8.060	10.090	4,5%	
Catalysts	6.180	7.520	9.230	4,1%	
Magnets	5.670	7.690	10.100	5,9%	
Soaps and dryers	2.720	3.220	3.850	3,5%	
Total	146.190	223.090	283.850	6,9%	Source: Roskill 2020



GEOLOGIA, MINERAÇÃO E TRANSFORMAÇÃO MINERAL

DO BRASIL - CPRM

Global mine production of Co





SECRETARIA DE GEOLOGIA, MINERAÇÃO

F TRANSFORMAÇÃO MINERAL

SERVICO GEOLÓGICO

DO BRASIL - CPRM

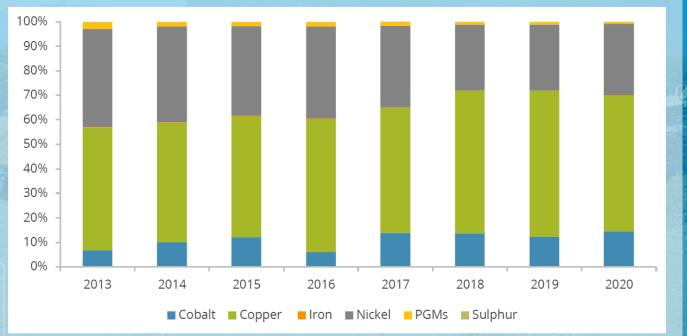
Cobalt World Market 30.000 **Openings in 2022:** 25.000 • Shayong (Hunan Hongjie, China) • Kalongwe (Nzuri Copper, DRC) • Kipushi Tailings Project (Paragon Mining, DRC) 20.000 Cobalt • Enterprise (First Quantum, Zambia) • Kitwe Tailings Project (Horizon Corp., Zambia) **Additional openings from 2026:** 15.000 of • Idaho Cobalt Project (Jervois, USA) Sunrise (Clean Teq Hold., Australia) tons Sconi (Australian Mines Ltd, Aus.) 10.000 Goongarrie (Ardea Res., Australia) Wingellina (Metals X, Australia) 5.000 Turagain (Giga Metals, Canada) . Dumont (Royal Nickel Corp. Can.) Piauí (Brazilian Nickel, Brazil) . 0 2021 2022 2025 2023 2024 2026 2027 2028 2029 Sorce; Roskill 2020





Cobalt is predominantly mined as a by-product of copper (55% in 2020) and nickel (29% in 2020).

Cobalt supply is dependent on demand and production of copper and nickel.

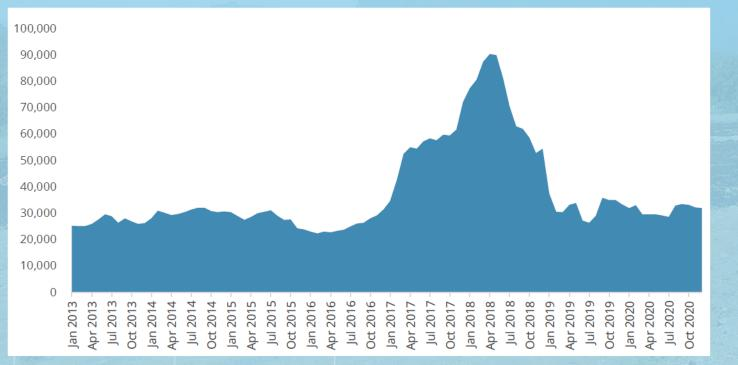


In Brazil, until 2016, all cobalt produced came from the production of sulphide nickel.


Roskill 2020







Cobalt prices have a history of volatility, although they remained in a narrow range of US\$22,000-US\$32,000/t between 2013 and 2016.



SECRETARIA DE GEOLOGIA, MINERAÇÃO

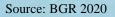


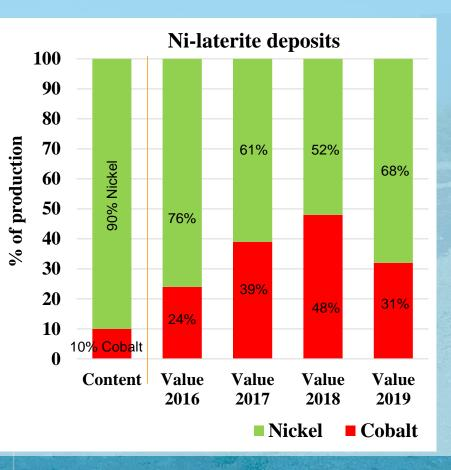
The effect of cobalt production on the profitability of Ni mines

Average Co prices: (Cobalt Metal 99.8% min. delivered China)

- 2016: 31 US\$/kg (low benchmark prize)
- 2017: 62 US\$/kg
- 2018: 83 US\$/kg (high benchmark prize)
- 2019: 38 US\$/kg

Nickel laterites contribute ~30% of the global Co supply!







GEOLOGIA, MINERACÃO



Cobalt Brazilian Perspective

Projects under implementation in laterites

Vermelho:

- 171 Mt reserves and resources
- CAPEX = 652.2 US\$ M
- LOM = 38 years with 30,000/year;
- Process: High Pressure Acid Leaching
- 0.06 % Co

Araguaia:

- 132 Mt reserves and resources;
- CAPEX = 443.07 US\$ M
- LOM = 28 years with 14,500/year;
- Process: Rotary Kiln Electric Furnace
- 0,06 % Co

Source: Centauro Mining

GEOLOGIA, MINERAÇÃO

Piauí Nickel

- 72 Mt reserves and resources
- CAPEX= 465 US\$ M
- LOM = 8 years with 25,000/year
- Process: Heap Leaching
- 0.048% Co


Source: Brazilian Nickel





Cobalt Brazilian Government Policies

- The Cobalt Project is an initiative of the Geological Survey of Brazil (CPRM), together with the BGR (Federal Institute of Geosciences and Natural Resources of Germany), the CETEM (Mineral Technology Center) that seek to use cobalt contained in deposits of lateritic profiles in Brazil through the development of mineral processing technology based on bioleaching.
- The Geological Survey of Brazil CPRM, through the Mineral Resources project of the Brazilian Continental Shelf, has been carrying out research seeking to map polymetallic sulphides in the Mid-oceanic Cordillera of the South Atlantic and Equatorial.
- **Pro-Strategic Minerals:** Decree 10,657, of March 24th, 2021 Institutes the Policy to Support the Environmental Licensing of Investment Projects for the Production of Strategic Minerals Pro-Strategic Minerals, provides for its qualification under the Investment Partnership Program and creates the Interministerial Committee for the Analysis of Strategic Minerals Projects.





MINISTÉRIO D



Gilberto Dias Calaes, D.Sc. Assessor da DGM

Serviço Geológico do Brasil – CPRM DGM – Diretoria de Geologia e Recursos Minerais e-mail: gilberto.calaes@cprm.gov.br Telefone: (21) 2549.2465; (21) 99855.4263 www.cprm.gov.br



PÁTRIA AMADA BRASIL

SECRETARIA DE GEOLOGIA, MINERAÇÃO M E TRANSFORMAÇÃO MINERAL MIN